Gryphon Capital Income Trust (Asx:GCI)

Investment Update as at 31 May 2023

Investment Objective and Strategy

The Gryphon Capital Income Trust (ASX Code: GCI) is a listed trust designed to provide investors with sustainable, monthly income (Target Return equal to RBA Cash Rate + 3.50% pa) through exposure to the Australian Securitisation market. This asset-class, primarily consisting of Residential Mortgage-Backed Securities (RMBS) and Asset Backed Securities (ABS), is a key pillar of the Australian fixed income market.



Fund Performance

	1 Mth	3 Mth	6 Mth	1 Yr	3 Yr (Ann)	Incep (Ann) ²
NTA Net Return (%)	0.73	2.09	4.16	6.91	5.76	5.24
Distribution (¢/unit)	1.41	4.05	7.77	14.42	10.85	10.07
Distribution ¹ (%)	0.70	2.03	3.94	7.45	5.54	5.13
Target Return (%)*	0.62	1.81	3.47	6.29	4.52	4.58
Excess Return (%)**	0.08	0.22	0.46	1.09	0.97	0.53

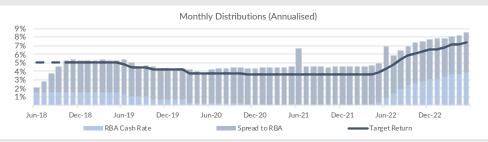
 1 Actual distribution as % of NTA, assuming distribution reinvestment. 2 Inception date - 21 May 2018.

* Target Return = RBA Cash Rate +3.50% p.a.

Note: Past performance is not a reliable indicator of future performance. All investments carry risks, including that the value of investments may vary, future returns may differ from past returns, and that your capital is not guaranteed. The comparison to the RBA Cash Rate is not intended to compare an investment in GCI to a cash holding. The RBA Cash Rate is displayed as a reference to the target return for GCI. The GCI investment portfolio is of higher risk than an investment in cash. To understand the Trust's risks better, please refer to the most recent PDS here or at gcapinvest.com/our-lit.

Distribution

GCI announced a 1.41 cents per unit distribution for the month, representing an annualised yield of 8.58% (net)³.



³ Actual distribution for the month as % of NTA, annualised.

Net Tangible Asset (NTA) / Unit and ASX Price Performance



continued overleaf...



Gryphon Capital Investments Pty Ltd ("Gryphon") is a wholly owned subsidiary of Barings, one of the world's leading asset managers managing over USD\$362 Billion AUM, with more than 1,200 external clients and 1,800 professionals globally.

The Gryphon team has joined the Global Structured Finance team at Barings, which consists of over thirty investment professionals based in Charlotte, North Carolina, London and Brisbane. Ashley Burtenshaw and Steven Fleming continue to be the portfolio managers for GCI. † as at 31 March 2023

SNAPSHOT

ASX Code	GCI					
IPO Date	25 May 2018					
Asset	Fixed Income, floating rate					
Market Cap/Unit	\$474.2m/\$1.95					
NTA/Unit	\$487.0m/\$2.00					
Investment						
Management Fee ⁴	0.72% p.a.					
Performance Fee	None					
Distributions	Monthly					
Unit Pricing	Daily					
⁴ Includes GST, net of reduced input tax credits						

CHARACTERISTICS

Current Yield ⁵	8.85%						
Distributions (12m) ⁶	7.45%						
RBA Cash Rate	3.85% p.a.						
Interest Rate Duration	0.04 years						
Credit Spread Duration	0.90 years						
Number of Bond Holdings Number of Underlying	107						
Mortgage Loans	75,560						
⁵ May 2023 distribution (excl. realised gains) as % of unit							

⁵ May 2023 distribution (excl. realised gains) as % of unit price, annualised.

⁶ Actual distribution for the 12 months to 31 May, as a % of NTA, assuming distribution reinvestment.

RESEARCH



www.gcapinvest.com/our-lit



Gryphon Capital Income Trust (Asx:GCI)

Investment Update as at 31 May 2023

V

Commentary

In June, Gryphon presented at the Bell Potter Voices conference and one of the discussion topics was how we have been constructing our portfolios since 2H 2021 to ensure a higher margin of safety by investing in only the most pristine collateral pools with watertight structures. We have also refrained from investing in term RMBS transactions with large exposures to home loans underwritten just prior to the current monetary policy tightening cycle. The logical reason for this is that these home loans have greater exposure to rising rates and potential payment shock given the large increase in mortgage rates since May 2022 when the RBA commenced raising rates. Forecasting the payment profile of this borrower cohort comes with more uncertainty resulting in a higher risk that must be mitigated.

In early June, Standard & Poors (S&P) released a report "How Resilient are Australian RMBS Ratings to Rising Arrears". The analysis focused on the "recent vintages as these are more exposed to large increases in mortgage repayments, given their higher exposure to loans underwritten at historically low rates". This is entirely consistent with why Gryphon has been actively mitigating exposure to this cohort of borrowers. While the S&P analysis has limitations, including not providing any credit to available excess spread, its conclusions support the resilience of the Australian RMBS Ratings to rising arrears with S&P concluding the "ratings for most of the tranches issued can withstand reasonable increase in defaults due to rising arrears because of available credit support, including excess spread. Low unemployment and modest loan-to-value ratios will minimise the level of losses if borrowers default".

While Gryphon may not have a large exposure to this borrower cohort, the S&P analysis outlines even in severe stress scenarios how resilient Australian RMBS ratings are to rising arrears. The S&P analysis illustrates that some transactions' credit ratings may be downgraded in severe stress scenarios. Transparency of an independent credit assessment of an investment is a positive for investors seeking to monitor the risks in a portfolio. Unlike when a manager is assigning their own credit rating or investing in private markets without external ratings or credit assessments, the Gryphon portfolio credit profiles are all independently determined.

INVESTMENT HIGHLIGHTS

Income	Sustainable monthly cash income.
Large, institutional fixed income market	Australian ABS market >A\$110 billion is double the size of the corporate bond market
Security, capital preservation	Defensive asset class with a track record of low capital price volatility No investor has ever lost a \$ of principal investing in Australian Prime RMBS
Portfolio diversification	Allows retail and SMSF investors to access a fixed income asset class that generally has only been available to institutional investors
Investment Manager	Exposure to wholly owned subsidiary of Barings, one of the world's leading asset managers, with a proven track record of investment outperformance.

PARTIES

Responsible Entity

One Managed Investment Funds Limited ACN 117 400 987 AFSL 297042

Manager

Gryphon Capital Investments Pty Ltd ACN 167 850 535 AFSL 454552

AVAILABLE PLATFORMS INCLUDE:

AMP North Asgard eWrap BT Panorama HUB24 Macquarie – Manager / Consolidator Netwealth Wrap

FURTHER INFORMATION AND ENQUIRIES

Gryphon Capital Income Trust www.gcapinvest.com/our-lit

General Email info@gcapinvest.com

Boardroom (Unit Registry)Phone1300 737 760Emailenquiries@boardroomlimited.com.au

continued overleaf.



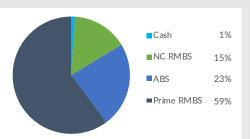
Gryphon Capital Income Trust (ASX:GCI)

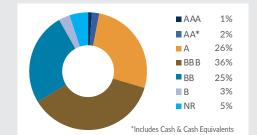


Investment Update as at 31 May 2023

Portfolio Construction







Rating Breakdown¹

¹ Excludes Manager Loan.

Portfolio Underlying Residential Mortgage Loan Statistics²

	Total	Prime	Non-conforming ³
No. of Underlying Loans	75,560	68,073	7,487
Weighted Average Underlying Loan Balance	\$361,435	\$315,254	\$547,845
Weighted Average LVR	64%	63%	67%
Weighted Average Seasoning	32 months	34 months	20 months
Weighted Average Interest Rate	6.58%	6.38%	7.39%
Owner Occupied	60%	59%	67%
Interest Only	23%	25%	18%
90+ Days in Arrears as % of Loans	0.71%	0.47%	1.69%
% Loans > \$1.5m Balance	3.68%	1.28%	13.37%

² Please note that although the values in this Investment Report are accurate portfolio statistics, the return and performance of actual credit instruments invested in are assessed individually.

³ Non-conforming loans are residential mortgage loans that would not typically qualify for a loan from a traditional prime lender and are generally not eligible to be covered by LMI. Borrowers may not qualify due to past credit events, non-standard income (self employed) or large loan size.

SME Portfolio Statistics

Sub sector	%	А	BBB	BB	В
ABS SME	13.3%	2.8%	7.0%	3.5%	-

SME Portfolio Underlying Mortgage Loan Statistics⁴

		Demos una Tuna	
No. of Underlying Loans	5,405	Borrower Type	
Weighted Average Underlying Loan Balance	\$380.911	SMSF	52.2%
	+,- ==	Company	21.9%
Weighted Average LVR	59.3%	Individual	25.9%
% > 80% LVR	1.88%		
Weighted Average Borrowers' Equity	\$356.193	Property Type	
	+ ,	Residential	36.3%
90+ Days in Arrears as % of Loans	0.03%	Commercial	63.0%
% > \$1.5m Current Balance	1.25%	Mixed	0.7%

⁴ Please note that although the values in this Investment Report are accurate portfolio statistics, the return and performance of actual credit instruments invested in are assessed individually.

PARTIES

Responsible Entity

One Managed Investment Funds Limited ACN 117 400 987 AFSL 297042

Manager

Gryphon Capital Investments Pty Ltd ACN 167 850 535 AFSL 454552

AVAILABLE PLATFORMS INCLUDE:

AMP North	Asgard eWrap							
BT Panorama	HUB24							
Macquarie — Manager / Consolidator								
Netwealth Wrap								

FURTHER INFORMATION AND ENQUIRIES

Gryphon Capital Income Trust www.gcapinvest.com/our-lit

General Email info@gcapinvest.com

Boardroom (Unit Registry)Phone1300 737 760Emailenquiries@boardroomlimited.com.au

continued overleaf.



Gryphon Capital Income Trust (ASX:GCI)

Investment Update as at 31 May 2023

Distributions (%)

Fin. Year	Jul	Aug	Sep	Oct	Nov	Dec	Jan	Feb	Mar	Apr	May	Jun	YTD ²
2023	0.49	0.53	0.55	0.61	0.60	0.64	0.64	0.58	0.66	0.65	0.70	-	6.86
2022	0.38	0.38	0.37	0.37	0.37	0.38	0.38	0.35	0.38	0.38	0.41	0.55	4.79
2021	0.36	0.36	0.36	0.37	0.35	0.36	0.37	0.34	0.37	0.36	0.38	0.53	4.61
2020	0.42	0.38	0.38	0.38	0.35	0.36	0.36	0.34	0.36	0.33	0.33	0.34	4.40
2019	0.24	0.31	0.37	0.44	0.43	0.44	0.44	0.40	0.45	0.42	0.44	0.43	4.92

Fund Returns (Net)¹ (%)

Fin. Year	Jul	Aug	Sep	Oct	Nov	Dec	Jan	Feb	Mar	Apr	May	Jun	YTD ²
2023	0.12	0.60	0.52	0.56	0.64	0.65	0.66	0.71	0.69	0.66	0.73	-	6.74
2022	0.37	0.44	0.32	0.29	0.25	0.37	0.40	0.28	0.27	0.23	0.38	0.16	3.83
2021	0.36	0.39	0.49	0.71	0.67	0.37	0.33	0.57	0.45	0.61	0.68	0.48	6.29
2020	0.74	0.43	0.35	0.41	0.38	0.39	0.38	0.34	(0.45)	0.36	0.30	0.41	4.12
2019	0.25	0.31	0.39	0.44	0.45	0.45	0.50	0.42	0.49	0.43	0.42	0.45	5.12

Total Unitholder Returns³ (%)

				_									
Fin. Year	Jul	Aug	Sep	Oct	Nov	Dec	Jan	Feb	Mar	Apr	May	Jun	YTD ²
2023	1.77	0.53	(2.50)	(0.66)	4.30	0.39	1.66	0.59	(0.34)	(0.60)	0.98	-	6.18
2022	1.36	0.87	(1.60)	0.87	1.84	0.37	0.37	(1.12)	1.86	(0.12)	(0.09)	(3.14)	1.39
2021	8.15	1.45	(0.90)	3.33	0.63	3.73	(0.62)	(0.67)	2.17	1.12	0.88	1.03	21.83
2020	2.35	(1.54)	1.34	(1.56)	0.34	0.36	0.85	(2.60)	(16.73)	3.12	7.76	(3.75)	(11.43)
2019	0.24	0.06	(0.90)	1.97	(1.07)	2.48	2.43	(0.10)	(1.03)	0.42	2.43	0.91	8.03

¹ Fund Return reflects compounded movements in the NTA.

² Assuming monthly compounding.

³ Total Unitholder Returns comprises compounded distributions plus compounded movements in the listed price of ASX:GCI.

Disclaimer: Past performance is not a reliable indicator of future performance. All investments carry risks, including that the value of investments may vary, future returns may differ from past returns, and that your capital is not guaranteed. The comparison to the RBA Cash Rate is not intended to compare an investment in GCI to a cash holding. The RBA Cash Rate is displayed as a reference to the target return for GCI. The GCI investment portfolio is of higher risk than an investment in cash. To understand the Trust's risks better, please refer to the most recent PDS here or at gcapinvest.com/our-lit.

ASX release date: 22 June 2023 Authorised for release by One Managed Investment Funds Limited, the responsible entity of Gryphon Capital Income Trust.

One Managed Investment Funds Limited (ABN 47 117 400 987) (AFSL 297042) (OMIFL) is the responsible entity of the Gryphon Capital Income Trust (ARSN 623 308 850 ("Fund"). Information contained in this document was prepared by Gryphon Capital Investments Pty Ltd (ACN 167 850 535) (Gryphon). While neither OMIFL nor Gryphon has any reason to believe the information is inaccurate, the truth or accuracy of the information cannot be warranted or guaranteed. Before making any decision regarding the Fund, investors and potential investors should consider the Product Disclosure Statement (PDS), the Target Market Determination (TMD) and other continuous disclosures available on the Australian Securities Exchange ("ASX") website (Disclosure Material). The Disclosure Material contains important information about investing in the Fund and it is important investors obtain and read the Disclosure Material before making a decision about whether to acquire, continue to hold or dispose of units in the Fund. This document contains general information only and is not intended to be financial product advice. It does not take into account any person's (or class of persons)' investment objectives, financial situation or particular needs, and should not be used as the basis for making investment, financial or other decisions. Investors should also consult a licensed financial adviser before making an investment decision in relation to the Fund. This document may contain forward-looking statements based on current expectations, estimates, and projections about the Fund's business and the industry in which the Fund investors are cautioned not to place undue reliance on these forward-looking statements. Neither OMIFL nor Gryphon undertakes any obligation to revise any such forward-looking statements to reflect events and circumstances after the date of this publication. Past performance is not indicative of future performance. Neither OMIFL or Gryphon nor any other person associated with the Fund guarantees or warrants the future performa



Responsible Entity

One Managed Investment Funds Limited ACN 117 400 987 AFSL 297042

Manager

Gryphon Capital Investments Pty Ltd ACN 167 850 535 AFSL 454552

AVAILABLE PLATFORMS INCLUDE:

Asgard	BT Panorama
BT Super Wrap	BT Wrap
First Wrap	HUB24
Macquarie Wrap	Mason Stevens
MLC	Navigator
Netwealth	North

FURTHER INFORMATION AND ENQUIRIES

Gryphon Capital Income Trust www.gcapinvest.com/our-lit

General

Email <u>info@gcapinvest.com</u>

Boardroom (Unit Registry)Phone1300 737 760Emailenquiries@boardroomlimited.com.au

